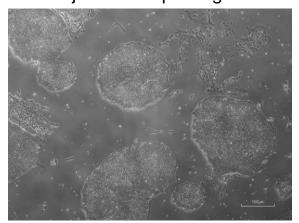
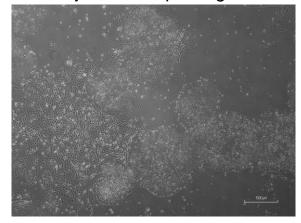
[CiRA-jk-0054] Morphology of iPSC colonies

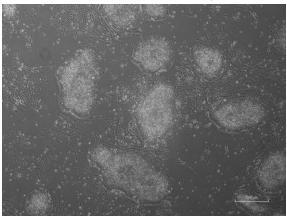
CiRA -jk-0054-A: passage-2



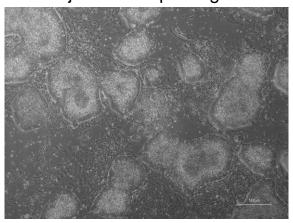
CiRA -jk-0054-B: passage-2



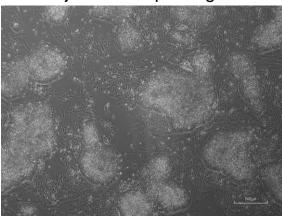
CiRA -jk-0054-C: passage-3



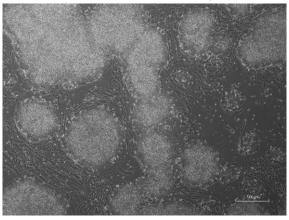
CiRA -jk-0054-D: passage-3



CiRA -jk-0054-E: passage-3



CiRA -jk-0054-F: passage-3



(All images were captured at 4x magnification)



This project was supported by AMED, Japan Agency for Medical Research as a research program of "Construction of comprehensive iPSC library on Japanese healthy donors".